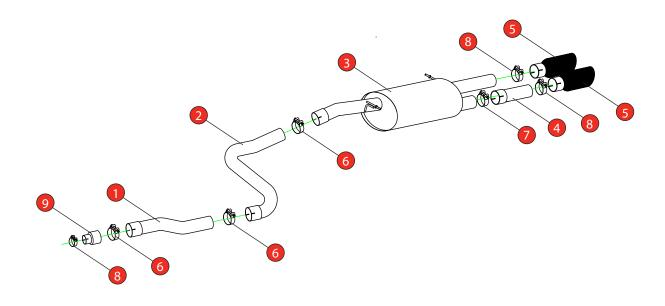




Car	Ford Puma ST	Part No.	SFDS093CF
Year	2020-Current	Fit Kits	375FK
Notes	Where not supplied use original fittings. The original exhaust requires cutting.	Features	Pipe Diameter:- 70mm


Estimated Fitting Time: 60 Minutes



NO.	PART NO.	DESCRIPTION	QTY		
1	1291FD	Centre Section	1		
2	1292FD	Link Pipe	1		
3	1314FD	Rear Silencer	1		
4	1300FD	Valved Trim Connecting Pipe	1		
5	Z023.10158	Carbon Fibre Ascari Trim	2		
Fit Kit					
6	Z016.10063	72mm H/D Clamp	3		
7	Z016.10070	66mm H/D Clamp	1		
8	Z016.10064	63-68mm Clamp	3		
9	AD03	Adaptor	1		
10	Z016.10057	Hanging Rubber	3		

E-MARK	N/A
DATE	08/07/22
ISSUE	01
AUTHORISED	M.Ydlibi

NOTE: ENSURE SCORPION SYSTEM IS CLEAR OF MOVING PARTS AND ALL ORIGINAL FUNCTIONS WORK CORRECTLY.





## **SCORPION // FITTING INSTRUCTIONS**





Car	Ford Puma ST	Part No.	SFDS093CF
Year	2020-Current	Fit Kits	375FK
Notes	Where not supplied use original fittings. The original exhaust requires cutting.	Features	Pipe Diameter:- 70mm

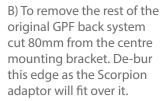
Estimated Fitting Time: 60 Minutes





To remove the original exhaust the system requires cutting in two places.

A) To remove the rear silencer you need to cut 100mm back from the centre of the bend going over the rear axel. (In the centre of the straight length of pipe).



C) Replace the rear three moutuing rubbers with the uprated rubbers supplied in the fit kit.















